JOURNALOF

Ceramic Processing Research

Investigation of wear properties of mullite and aluminium titanate added porcelain ceramics

T. Boyraz^a and A. Akkus^{b,*}

^aCumhuriyet University, Department of Metallurgical and Materials Engineering, Turkey ^bCumhuriyet University, Department of Mechanical Engineering, Sivas, Turkey

In this study, the effects of aluminium titanate and mullite added porcelain ceramic composites produced by the traditional ceramic production process on the wear behaviour of the applied load and time were investigated. Aluminium Titanate (Al₂TiO₅) and Mullite (3Al₂O₃,2SiO₂) ceramics were synthesized by reaction sintering from Al₂O₃, SiO₂ and TiO₂ powders consisting of homogenization by wet ball milling followed by sintering Al₂TiO₅ (AT) and 3Al₂O₃.2SiO₂ (M) in atmosphere conditions at 1,550 °C for 2 h and 1,400 °C for 2 h, respectively. AT and M in amounts of 0 and 20 wt.% were mixed with Porcelain (P). AT and M reinforced porcelain ceramics were prepared by the powder metallurgy route. After drying, the powders were compressed to preforms of $56 \times 12 \times 10$ mm by uniaxial pressing at 200 MPa. The green compacts were sintered at 1100-1200 °C for 1-5 h in air. Investigations were carried out, on the effect of addition of Al₂TiO₅ and 3Al₂O₃.2SiO₂ in terms of physical properties, microstructure, XRD phases, as well as wear and mechanical properties of 3Al₂O₃.2SiO₂ and Al₂TiO₅reinforced porcelain ceramic composites. Phase and microstructural characterizations of the sintered materials were carried out by using X-ray diffraction technique (XRD) and scanning electron microscope (SEM). The Micro Vickers hardness testing was performed using the Shimadzu HMV-MIII hardness tester. PLINT brand abrasion tester was used for the abrasion tests of ceramics. As a result, as the load and time increased in all samples, the amount of wear increased. While the wear volume in the P sample under 70 N load for 5 min was 5.15×10^{-2} mm³, it reached 33.33×10^{-2} mm³ in 20 min under 120 N load. Similarly, these values were measured as 0.66×10^{-2} mm³ and 5.48×10^{-2} mm³ in the PAT sample, 1.09×10^{-2} mm³ and 7.41×10^{-2} mm³ in the PM sample and 1.75×10^{-2} mm³ and 38.44×10^{-2} mm³ in the PMAT sample. M and AT additives improve the wear properties of porcelain, while M and AT both have negative effects on wear.

Keywords: Aluminium Titanate, Mullite, Porcelain, characterization, hardness, wear.

Introduction

Porcelain is a hard, fine-grained, nonporous, and usually translucent, highly vitrified materials. White ceramic ware consisting essentially of kaolin, quartz, and a feldspathic rock and is fired at a high temperature. Porcelains have a triaxial formulation comprising about 50% clay, 25% flux and 25% filler. It is a ceramic material that can be used for technical or artistic purposes, with or without glazing, as well as semi-light transmittance. Porcelain represents one of the most complex ceramics, formulated from a mix of clay, feldspar and quartz, sintered at temperatures between 1,200 °C and 1,400 °C to form a glass-ceramic composite. The clay is comprised of kaolinite conferring plasticity to green paste and is the precursor of mullite crystals. The fluxing agent is feldspar and the filler is quartz, which most likely leads to higher strengths of the unfired tiles. Firing bodies containing these three components exhibit a grain and bond microstructure,

which consists of coarse quartz grains joined by a finer bond or matrix that contains mullite crystals and a glassy phase [1-7].

Aluminium Titanate (Al_2TiO_5) exhibits strength thermal shock resistance and low thermal conductivity, chemical resistance in molten metals. Aluminium Titanate (Al_2TiO_5) ceramics have low thermal expansion coefficient, low thermal conductivity and excellent thermal shock resistance enabling them for applications in glass, manufacturing industries. These properties and the thermal shock resistance make Al_2TiO_5 a promising candidate reinforcement in ceramic systems, whereas the expansion coefficient of Al_2TiO_5 is anisotropic and shows large mismatch with matrix alumina [2, 8-11].

Mullite is the unique stable intermediate crystalline phase of the binary system Al_2O_3 - SiO₂. Mullite ($3Al_2O_3$ · $2SiO_2$) is a good and low-cost refractory ceramic. Its applications have very large area in refractory field to technical applications. Mullite ceramics have many desirable properties and very good thermo-mechanical properties such as excellent high-temperature strength and creep resistance, good thermal and chemical stability. Its thermal expansion coefficient is relatively low leading to a good thermal shock resistance [12-19].

^{*}Corresponding author:

Tel : +90 530 527 6051

E-mail: aakkus@cumhuriyet.edu.tr

Ceramic materials can significantly improve the response of parts for applications involving contact loadings because of their high hardness, low friction, excellent corrosion resistance and ability to operate under high temperatures. Wear of ceramics are anisotropic and relate to crystal structure as with metals [18-25].

Consequently, the main objective of the present study is to investigate the influence of Aluminium Titanate (Al₂TiO₅) and Mullite ($3Al_2O_3 \cdot 2SiO_2$) phases added within porcelain on the wear behaviour of porcelain. On the other hand, physical (density, water absorption and porosity) and other mechanical (hardness, bending strength) properties of ceramic composite materials to be produced under different sintering conditions will also be examined.

Experimental

In this study, aluminium titanate and mullite added porcelain ceramic composites were produced by the traditional ceramic production process. The powders (Porcelain, Al₂O₃, SiO₂, and TiO₂) used in this study were obtained from the Eczacıbaşı (Eczacıbaşı Esan, Turkey). The mixtures were prepared by mechanical alloving method in acetone environment with alumina ball mill. The powders were dried in oven at 110 °C for 24 h before mixing. Aluminium Titanate (Al_2TiO_5) and Mullite (3Al₂O₃·2SiO₂) ceramic powders were synthesized by reaction sintering from Al₂O₃, SiO₂ and TiO₂ powders consisting of homogenization by wet ball milling. Aluminium Titanate (Al₂TiO₅) and Mullite (3Al₂O₃·2SiO₂) ceramic powders were synthesized in air at 1,550 °C and 1,400 °C for 2 h, respectively. Then, the ceramic phases formed were made ready by crushing, grinding and screening processes. Then 0 and 20% by weight aluminium titanate (AT) and mullite (M) doped porcelain mixtures were prepared by powder metallurgy method (hereinafter these mixtures will be named P, PM, PAT and PMAT respectively). The prepared mixtures were wet milled with alumina ball mill for 3 h and sieved. After drying, the powders were compacted to preforms of 56×12×10 mm by uniaxial pressing at 200 MPa. The green compacts were sintered at 1,100-1,200 °C for 1-5 h in air conditions using a heating rate of 5 $^{\circ}$ C min⁻¹ in a high temperature furnace (Protherm Furnace).

The densities, porosity and water absorption of the sintered specimens were measured by the Archimedes method. The morphological parameters of the different phases were characterized by using a semiautomatic image analyser, EDX and the formed phases were analysed by X-ray powder diffractometer (Rigaku, Dmax, IIIC) using Cu K α radiation. The microstructural characterization of the sintered samples was carried out using scanning electron microscopy (SEM, Tescan Mira). Micro hardness tests (Shimadzu, HMV-MIII) were measured on the polished surface of the samples

at room temperature. At least six individual tests with a peak load of 1,000 g and a loading time of 20 s were performed for each set of composites. Plint brand abrasion tester was used for the abrasion tests of ceramics. Steel disc was used as wear disc. Wear tests were performed on each sample at 5, 10, 15 and 20 minute wear duration and 70, 90, 120 N force.

Results and Discussion

The physical properties of mullite and aluminium titanate-reinforced porcelain ceramics samples, sintered at 1,100-1,200 °C for 1-5 h are given in Table 1 [2, 3, 5, 7, 14].

As the temperature and sintering time increases, the density, relative density and strength are increasing, while the water absorption and porosity decreases. Relative density decreased with the addition of Aluminium Titanate (Al₂TiO₅) and Mullite ($3Al_2O_3 \cdot 2SiO_2$). Water absorption and porosity increased with the addition of Aluminium Titanate (Al₂TiO₅) and Mullite (3Al₂O₃·2SiO₂). In the strength measurements, increased sintering temperature and time increased with the addition of AT added porcelain, while there was some decrease in the porcelain with M addition. The variation in bulk density with heating temperature is given porcelain compositions showed an increasing trend in their bulk density with temperature due to increased consolidation with temperature. Also, Firat at al. stated that the effect of sintering temperature on the apparent porosity that reduces with increasing sintering firing temperature in all porcelain compositions [28, 30]. Similarly, Koca et al. reported that densifications increase with the increase of sintering time in general [29, 30].

Figs. 1(a-d) are typical SEM micrographs taken from the surfaces of Aluminium Titanate (Al₂TiO₅) and Mullite (3Al₂O₃·2SiO₂)-reinforced porcelain ceramic composite samples (P, PAT, PM and PMAT). It can be seen that P appears to be denser and to have fewer pores than the samples PAT and PM. Approximately 40% of the P samples are more intense in the vitreous phase. Aluminium titanate and mullite are uniformly dispersed in the porcelain matrix. The addition of aluminium titanate and mullite influences the grain structure, as can be seen in the microstructures of the composites. The grain size grows, as the dosage of aluminium titanate and mullite increases. Figs. 1(e) and 1(f) shows the microstructure of PMAT sample used for phase analysis with EDS. Analysis has revealed that the matrix consists of mullite, quartz and aluminium titanate phases, the A, B and C areas demonstrated porcelain, aluminium titanate and mullite, which consist of K, Al, Si, O and Ti [2, 3, 5, 7, 15].

Fig. 2 shows the representative XRD patterns of the ceramic composites (namely P, PAT, PM and PMAT) which were sintered at 1,200 °C for 5 h. XRD patterns of the resultant Aluminium Titanate (Al_2TiO_5) and

	Time h	Temp. °C	Bulk density gr/cm ³	Relative density %	Water absorption %	Porosity %	Bending strength N/mm ²
Р	1	1100	2,258	90,320	5,011	9,680	53,171
PAT	1	1100	2,234	79,502	6,710	20,498	37,423
PM	1	1100	1,856	82,682	11,200	15,636	25,273
PMAT	1	1100	2,058	67,921	12,263	32,079	19,884
Р	5	1100	2,363	94,520	2,187	5,480	57,254
PAT	5	1100	2,382	84,769	4,687	15,231	59,345
PM	5	1100	1,945	88,409	9,132	11,591	30,817
PMAT	5	1100	2,089	68,944	11,852	31,056	22,005
Р	1	1200	2,415	96,600	1,429	3,400	65,666
PAT	1	1200	2,529	90,007	1,316	10,000	75,872
PM	1	1200	1,986	92,128	4,810	9,727	50,643
PMAT	1	1200	2,230	73,597	8,591	26,403	31,598
Р	5	1200	2,448	97,920	0,293	2,080	68,583
PAT	5	1200	2,572	91,525	0,288	8,475	91,660
PM	5	1200	2,012	93,263	2,715	8,545	62,237
PMAT	5	1200	2,344	77,358	6,159	22,642	37,950

Table 1. Bulk density and porosity, relative density and water absorption values of the mullite and aluminium titanate-reinforced porcelain ceramics obtained.

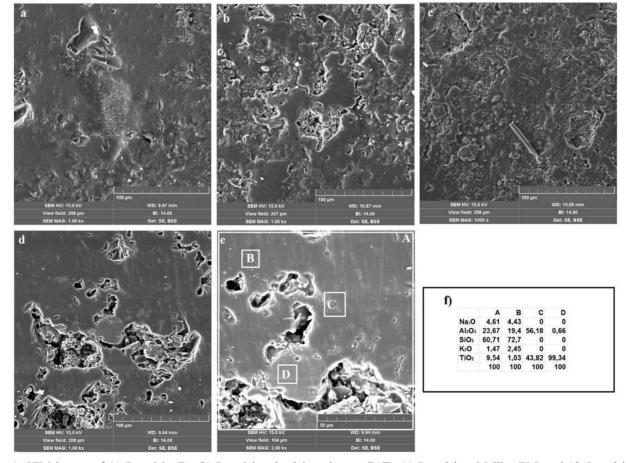


Fig. 1. SEM images of (a) Porcelain (P), (b) Porcelain- aluminium titanate (PAT), (c) Porcelain - Mullite (PM) and (d) Porcelain - Aluminium titanate - mullite (PMAT) ceramic composites obtained. Samples were sintered at 1,200 °C for 5 h. (e) PMAT ceramic sample at $2000 \times$ (f) Representative result of EDX analyses performed on the PMAT sample sintered at 1,200 °C for 5 h.

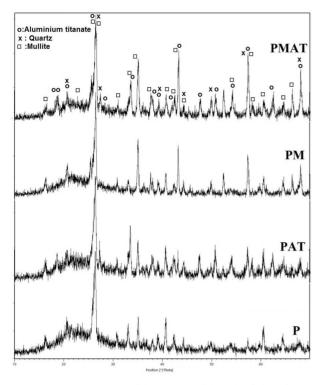


Fig. 2. XRD patterns: Porcelain (P), Porcelain - aluminium titanate (PAT), Porcelain - Mullite (PM) and Porcelain - Aluminium titanate - mullite (PMAT) ceramic composites after sintering at 1,200 °C for 5 h.

Mullite $(3Al_2O_3 \cdot 2SiO_2)$ -reinforced porcelain ceramic composites revealed that the main phases are Aluminium Titanate $(Al_2TiO_5, PDF \text{ card No. 01-070-1434})$, Mullite $(3Al_2O_3.2SiO_2, PDF \text{ card No. 00-015-0776})$ and quartz $(SiO_2, PDF \text{ card No. 01-078-1252})$. In Fig. 2, the XRD pattern of the pure porcelain (P, PAT and PM) ceramic conform with that in the literature. The Al_2TiO_5 and mullite phases became present in the pattern of the PAT and PM sample first, while an addition of 20 wt. % Al_2TiO_5 and mullite completed [2, 3, 5, 7, 12-15].

Fig. 3 shows micro hardness plots for the P, PAT, PM and PMAT ceramic composites sintered at 1,100-1,200 °C for 1-5 h. Micro hardness (Shimadzu, HMV) was measured on the polished surface of the samples at room temperature. As the temperature and sintering time increased, the hardness of the all samples increased. In the hardness measurements, increased sintering temperature and time increased with the addition of AT added porcelain, while there was some decrease in the porcelain with M addition.

Plint brand abrasion tester was used for the abrasion tests of ceramics. Steel disc is used as wear disc. Wear tests were performed on each sample at 5, 15, 20 min wear duration and 70, 90, 120 N force (550 rpm constant speed). First, the specimen was measured with a precision scale of 0.0001 g, and the amount of wear was determined by measuring again after the specified wear time. The wear results are shown in Fig. 4, 5 and 6.

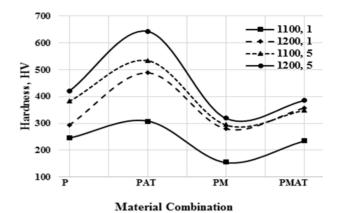


Fig. 3. Micro Vickers hardness values of the specimens.

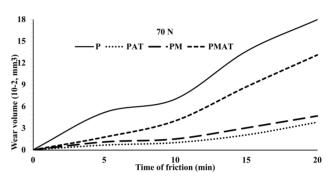


Fig. 4. Wear rates in 70 N. Wear force: Porcelain (P), Porcelain - aluminium titanate (PAT), Porcelain - Mullite (PM) and Porcelain – Aluminium titanate - mullite (PMAT) ceramic composites after sintering at 1,200 °C for 5 h.

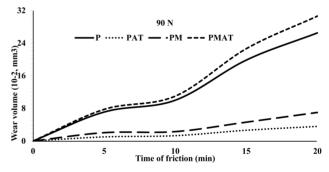


Fig. 5. Wear rates in 90 N. Wear force: Porcelain (P), Porcelain - aluminium titanate (PAT), Porcelain - Mullite (PM) and Porcelain – Aluminium titanate - mullite (PMAT) ceramic composites after sintering at 1,200 °C for 5 h.

As the load and time increased in all samples, the amount of wear increased. Zhang et al. concluded that the specific wear rate of B₄C-SiC ceramics increased with the increase in load [31]. Similarly, Akkus et al. found that the wear rate increased with increasing wear load and load application time. [20]. The wear volume in the P specimen under 70 N load for 5 min was 5.15×10^{-2} mm³ while it reached 33.33×10^{-2} mm³ at 20 min under 120 N load for 5 min was 0.66×10^{-2} mm³ while it reached 5.48×10^{-2} mm³ at 20 min under

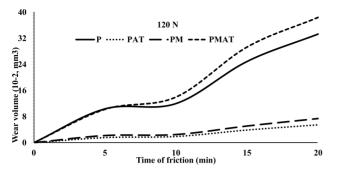


Fig. 6. Wear rates in 120 N. Wear force: Porcelain (P), Porcelain - aluminium titanate (PAT), Porcelain - Mullite (PM) and Porcelain - Aluminium titanate - mullite (PMAT) ceramic composites after sintering at 1,200 °C for 5 h.

120 N load. The wear volume in the PM specimen under 70 N load for 5 min was 1.09×10^{-2} mm³ while it reached 7,41 × 10⁻² mm³ at 20 minutes under 120 N load. The wear volume in the PMAT specimen under 70 N load for 5 min was $1,75 \times 10^{-2}$ mm³ while it reached 38,44 × 10⁻² mm³ at 20 min under 120 N load. While M and AT additive improved the wear characteristics of porcelain, P and AT had negative effects on two-in-one wear [20-22].

Conclusions

The effects of load and time on the wear properties of porcelain ceramic composites with aluminium titanate and mullite were studied. The following results were obtained:

1. Aluminium Titanate (Al_2TiO_5) and Mullite ($3Al_2O_3$ · 2SiO₂) ceramics were synthesized by reaction sintering from Al_2O_3 , SiO₂ and TiO₂ powders which consisted of homogenization by wet ball milling followed by sintering Al_2TiO_5 (AT) and $3Al_2O_3 \cdot 2SiO_2$ (M) in air at 1,550 °C and 1,400 °C for 2 h, respectively.

2. Aluminium Titanate (Al_2TiO_5) and Mullite ($3Al_2O_3$ · $2SiO_2$) added porcelain ceramic composites have been prepared by powder metallurgy process.

3. Generally, As the sintering temperature and sintering time increases, the density, relative density and strength increased, while the water absorption and porosity decreased.

4. In the strength measurements, increased sintering temperature and time increased with the addition of AT added porcelain, while there was some decrease in the porcelain with M addition.

5. Aluminium titanate and mullite are evenly distributed in the porcelain matrix. Phase analysis has revealed that the matrix consists of mullite, quartz and aluminium titanate phases.

6. As the temperature and sintering time increased, the hardness of the all samples increased. In the hardness measurements, increased sintering temperature and time increased with the addition of AT added porcelain, while there was some decrease in the porcelain with M addition.

7. As the load and time increased in all samples, the amount of wear increased. The wear volume in the P specimen under 70 N load for 5 min was 5.15×10^{-2} mm³ while it reached 33.33×10^{-2} mm³ at 20 min under 120 N load. The wear volume in the PAT specimen under 70 N load for 5 min was 0.66×10^{-2} mm³ while it reached 5.48×10^{-2} mm³ at 20 minutes under 120 N load. The wear volume in the PM specimen under 70 N load for 5 min was 1.09×10^{-2} mm³ while it reached 7.41×10^{-2} mm³ at 20 min under 120 N load. The wear volume in the PMAT specimen under 70 N load for 5 min was 1.75×10^{-2} mm³ while it reached 38.44×10^{-2} mm³ at 20 min under 120 N load. While M and AT additive improved the wear characteristics of porcelain, M and AT had negative effects on two-inone wear.

References

- O. Turkmen, A. Kucuk, and S. Akpinar, Ceram. Inter. 41[4] (2015) 5505-5512.
- M. Sacli, U. Onen, and T. Boyraz, Acta Physica Polonica A. 127[4], (2015) 1133-1135.
- S. Kitouni, and A. Harabi, Cerâmica, 57[344] (2001) 453-460.
- 4. S.Y.R. Lopez, J.S. Rodriguez, and S.S. Sueyoshi, J. Ceram. Process. Res. 12[3] (2011) 228-232.
- J. Martin-Marquez, J.M. Rincon, and M. Romero, Ceram. Int. 34[8] (2008) 1867-1873.
- J. Martin-Marquez, A.G. De la Torre, M.A.C. Aranda, J.M. Rincon, and M. Romero, J. Am. Ceram. Soc. 92[1] (2009) 229-234.
- 7. Y. Iqbal, and E.J .Lee, J. Am. Ceram. Soc. 83[12] (2000) 3121-3127.
- Kucuk, T. Boyraz, H. Gokce, and M.L. Ovecoglu, Ceram. Inter. 44[7] (2018) 8277-8282.
- E. Ozsoy, U. Onen, and T. Boyraz, Acta Physica Polonica A 127[4] (2015) 1136-1138.
- E. Çitak, and T. Boyraz, Acta Physica Polonica A 125[2] (2014) 465-468.
- U. Önen, and T.Boyraz, Acta Physica Polonica A 125[2] (2014) 488-490.
- 12. E.J. Lee, and Y. Iqbal, J. Eur. Ceram. Soc. 21[14] (2001) 2583-2586.
- J. Martin-Marquez, J.M. Rincon, and M. Romero, J. Eur. Ceram. Soc. 30[7] (2010) 1599-1607.
- 14. Z. Aslanoglu, and A. Sesver, J. Aust. Ceram. Soc. 53[2] (2017) 933-938.
- A. Kalemtaş, N. Özey, M. Türkay, and A. Aydin, J. Aust. Ceram. Soc. 54[3] (2018) 545-555.
- N. Montoya, F.J. Serrano, M.M. Reventós, J.M. Amigo, and J. Alarcón, J. Eur. Cer. Soc. 30[4] (2010) 839-846.
- 17. H. Yahya, M.R. Othman, and Z.A. Ahmad, Procedia Chemistry 19 (2016) 922-928.
- F. Chargui, M. Hamidouche, H. Belhouchet, Y. Jorand, R. Doufnoune, and G. Fantozzi, Boletin De La Sociedad Española De Cerámica Y Vidrio 57[4] (2018) 169-177.
- M.F. Serra, M.S. Conconi, M.R. Gauna, G. Suárez, E.F. Aglietti, and N.M. Rendtorff, J. Asian Cer. Soc. 4[1] (2016) 61-67.
- 20. A. Akkus, and T. Boyraz, J. Ceram. Proc. Res. 19[3] (2018)

249-252.

- 21. D.H. Buckley, and K. Miyoshi, Wear 100[1-3] (1984) 333-353.
- 22. Y. Kong, Z. Yang, G. Zhang, and Q. Yuan, Wear 218[2] (1998) 159-166.
- 23. C. Baudín, A. Tricoteaux, and H. Joire, J. Eur. Ceram. Soc. 34[1] (2014) 69-80.
- 24. H.Y. Yu, Z.B. Cai, M.H. Ren, M. H. Zhu, and Z.R. Zhou, Wear 261[5-6] (2006) 611-621.
- 25. S. Bueno, L. Micele, C. Melandri, C. Baudin, and G. Portu, J. Eur. Ceram. Soc. 31[4] (2011) 475-483.
- 26. S. Taktak, and M. S. Baspinar, Materials and Design, 26[5]

(2005) 459-464.

- 27. H. H. Luo, F. C. Zhang, and S. G. Roberts, Materials Science and Engineering A, 478[1-2] (2008) 270-275.
- 28. F. A. Firat, E. Ercenk and S. Yilmaz, J. Ceram. Proc. Res., 13[6] (2012) 756-761.
- 29. Ç. Koca, N. Karakus, N. Toplan, and H. Ö. Toplan, J. Ceram. Proc. Res., 13[6] (2012) 693-698.
- 30. C. Baudín, A. Tricoteaux, and H. Joire, J. Eur. Ceram. Soc. 34[1] (2014) 69-80.
- 31. W. Zhang, S. Yamashita, and H. Kita, J. of Asian Ceram. Soc. 8[3] (2020) 586-596.